

A STORY OF UNITS



Grade 3 • MODULE 1

Properties of Multiplication and Division and Solving Problems with Units of 2–5 and 10

Homework

Video tutorials: http://embarc.online

Version 3

Mathematics Curriculum




Table of Contents **GRADE 3 • MODULE 1**

Properties of Multiplication and Division and Solving Problems with Units of 2–5 and 10

Module Overviewi
Topic A: Multiplication and the Meaning of the Factors1.A.1
Topic B: Division as an Unknown Factor Problem1.B.1
Topic C: Multiplication Using Units of 2 and 31.C.1
Topic D: Division Using Units of 2 and 31.D.1
Topic E: Multiplication and Division Using Units of 41
Topic F: Distributive Property and Problem Solving Using Units of 2–5 and 10 1.F.1
Module Assessments




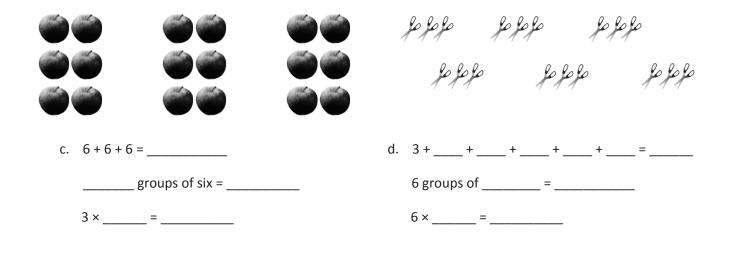
1. Fill in the blanks to make true statements.



4 fives = _____

4 × 5 =







2. The picture below shows 3 groups of hot dogs. Does the picture show 3 × 3? Explain why or why not.





3. Draw a picture to show $4 \times 2 = 8$.

4. Circle the pencils below to show 3 groups of 6. Write a repeated addition and a multiplication sentence to represent the picture.





Lesson 1: Understand *equal groups of* as multiplication.

Name	Date				
Use the arrays below to answer each set of questions.					
1.	a. How many rows of erasers are there?				
	b. How many erasers are there in each row?				
2. 🍃 🍃	a. What is the number of rows?				
***	b. What is the number of objects in each row?				
3.	a. There are 3 squares in each row. How many squares are in 5 rows?				
	b. Write a multiplication expression to describe the array				
^{4.} ☆ ☆ ☆ ☆ ☆ ☆	 ★ a. There are 6 rows of stars. How many stars are in each row? 				
$\begin{array}{c} x \\ \Leftrightarrow \\$	 ★ b. Write a multiplication expression to describe the array. ★ ★ 				



5. The triangles below show 3 groups of four.



- a. Redraw the triangles as an array that shows 3 rows of four.
- b. Compare the drawing to your array. How are they the same? How are they different?
- 6. Roger has a collection of stamps. He arranges the stamps into 5 rows of four. Draw an array to represent Roger's stamps. Then, write a multiplication equation to describe the array.

7. Kimberly arranges her 18 markers as an array. Draw an array that Kimberly might make. Then, write a multiplication equation to describe your array.



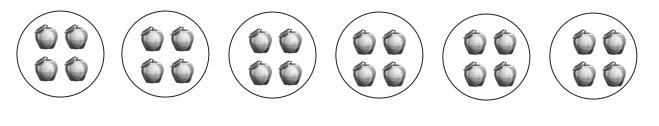
Name

Solve Problems 1–4 using the pictures provided for each problem.

1. There are 5 pineapples in each group. How many pineapples are there in 5 groups?

Image: Imag


2. There are ______ apples in each basket. How many apples are there in 6 baskets?



- a. Number of groups: _____ Size of each group: _____
- b. 6 × _____ = ____
- c. There are _____ apples altogether.



3. There are 4 bananas in each row. How many bananas are there in _____ rows?



5. Draw an array using factors 4 and 2. Then, show a number bond where each part represents the amount in one row.



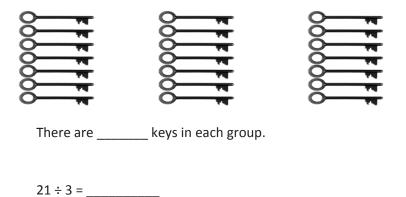
Α	ST	0	RY	OF	UN	ITS

Name	Date
	2.
12 chairs are divided into 2 equal groups.	21 triangles are divided into 3 equal groups.
There are chairs in each group.	There are triangles in each group.
3.	 4. <
 5. There are buckets in each group. 12 ÷ 4 = 	6

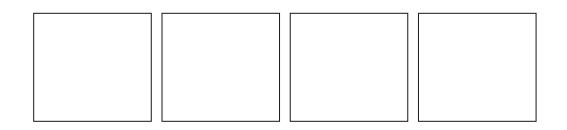


: Understand the meaning of the unknown as the size of the group in division.

7. Andrew has 21 keys. He puts them in 3 equal groups. How many keys are in each group?



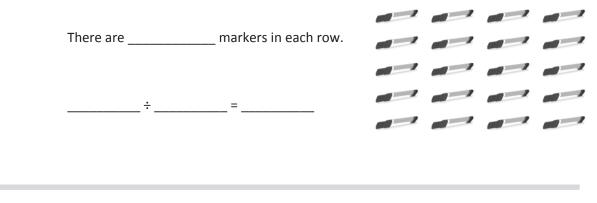
8. Mr. Doyle has 20 pencils. He divides them equally between 4 tables. Draw the pencils on each table.



There are _____ pencils on each table.

20 ÷ _____ = ____

9. Jenna has markers. The picture shows how she placed them on her desk. Write a division sentence to represent how she equally grouped her markers.





Lesson 4: Understand the meaning of the unknown as the size of the group in division.

Name	Date
	2.
Divide 4 triangles into groups of 2.	Divide 9 eggs into groups of 3.
There are groups of 2 triangles.	There are groups.
4 ÷ 2 = 2	9 ÷ 3 =
3.	4.
Divide 12 buckets of paint into groups of 3.	Group the squares to show 15 ÷ 5 =, where the unknown represents the number of groups.
12 ÷ 3 =	How many groups are there?



5. Daniel has 12 apples. He puts 6 apples in each bag. Circle the apples to find the number of bags Daniel makes.



- a. Write a division sentence where the answer represents the number of Daniel's bags.
- b. Draw a number bond to represent the problem.

- 6. Jacob draws cats. He draws 4 legs on each cat for a total of 24 legs.
 - a. Use a count-by to find the number of cats Jacob draws. Make a drawing to match your counting.

b. Write a division sentence to represent the problem.



	A STORY OF UNITS	Lesson 6 Homework	3•1
Na 1.	me Mr. Hannigan puts 12 pencils into boxes. Each box holds 4 pencils. in each box.	Date Circle groups of 4 to show the	pencils
	Mr. Hannigan needs boxes.	×4=: 12÷4=	

2. Mr. Hannigan places 12 pencils into 3 equal groups. Draw to show how many pencils are in each group.

There are pencils in each group.	3 × = 12
	12 ÷ 3 =
3. Use an array to model Problem 1.	
a×4 = 12	b. 3 × = 12
12 ÷ 4 =	12 ÷ 3 =
The number in the blanks represents	The number in the blanks represents



4. Judy washes 24 dishes. She then dries and stacks the dishes equally into 4 piles. How many dishes are in each pile?

24 ÷ 4 = _____

4 × _____ = 24

What is the meaning of the unknown factor and quotient?

5. Nate solves the equation _____ × 5 = 15 by writing and solving 15 ÷ 5 = ____. Explain why Nate's method works.

6. The blanks in Problem 5 represent the number of groups. Draw an array to represent the equations.



Nai	ime	Date
1.	a. Draw an array that shows 7 rows of 2.	2. a. Draw an array that shows 2 rows of 7.
	 b. Write a multiplication sentence where the first factor represents the number of rows. 	 b. Write a multiplication sentence where the first factor represents the number of rows.
	×=	×=

3. a. Turn your paper to look at the arrays in Problems 1 and 2 in different ways. What is the same and what is different about them?

b. Why are the factors in your multiplication sentences in a different order?

4. Write a multiplication sentence to match the number of groups. Skip-count to find the totals. The first one is done for you.

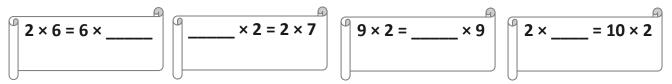
EUREKA	Lesson 7:	Demonstrate the commutativity of multiplication facts by skip-counting objects in array models.	ι, and practice related	29
c. 2 threes:		f. 5 twos:	i. 2 sixes:	
b. 3 twos:		e. 4 twos:	h. 6 twos:	
a. 2 twos: <u>2 × 2</u>	2 = 4	d. 2 fours:	g. 2 fives:	

5. Write and solve multiplication sentences where the second factor represents the size of the row.



6. Angel writes 2 × 8 = 8 × 2 in his notebook. Do you agree or disagree? Draw arrays to help explain your thinking.

7. Find the missing factor to make each equation true.



- 8. Tamia buys 2 bags of candy. Each bag has 7 pieces of candy in it.
 - a. Draw an array to show how many pieces of candy Tamia has altogether.
 - b. Write and solve a multiplication sentence to describe the array.
 - c. Use the commutative property to write and solve a different multiplication sentence for the array.



A STORY OF UNIT	S
-----------------	---

Name		Date
1. Draw an array that s	hows 6 rows of 3.	2. Draw an array that shows 3 rows of 6.
	er of rows. Use the commuta	Problems 1 and 2. Let the first factor in each expression ative property to make sure the equation below is true.
 Write a multiplication is done for you. 		Problem 2 on. You might skip-count to find the totals. The first one
a. 5 threes: <u>5 × 5</u>	3 = 15 d. 3 sixes: _	g. 8 threes:
b. 3 fives:	e. 7 threes:	h. 3 nines:
c. 6 threes:	f. 3 sevens	: i. 10 threes:
5. Find the unknowns	that make the equations true	e. Then, draw a line to match related facts.
a. 3+3+3+3+3+3	+ 3 =	d. 3 × 9 =
b. 3 × 5 =		e = 6 × 3
c. 8 threes + 1 thr	ee =	f. 15 = 5 ×
EUREKA MATH	facts by skip-counting	mutativity of multiplication, and practice related 33 objects in array models.

- 6. Fernando puts 3 pictures on each page of his photo album. He puts pictures on 8 pages.
 - a. Use circles to draw an array that represents the total number of pictures in Fernando's photo album.

- b. Use your array to write and solve a multiplication sentence to find Fernando's total number of pictures.
- c. Fernando adds 2 more pages to his book. He puts 3 pictures on each new page. Draw x's to show the new pictures on the array in Part (a).
- d. Write and solve a multiplication sentence to find the new total number of pictures in Fernando's album.
- 7. Ivania recycles. She gets 3 cents for every can she recycles.
 - a. How much money does Ivania make if she recycles 4 cans?

_____×____=_____cents

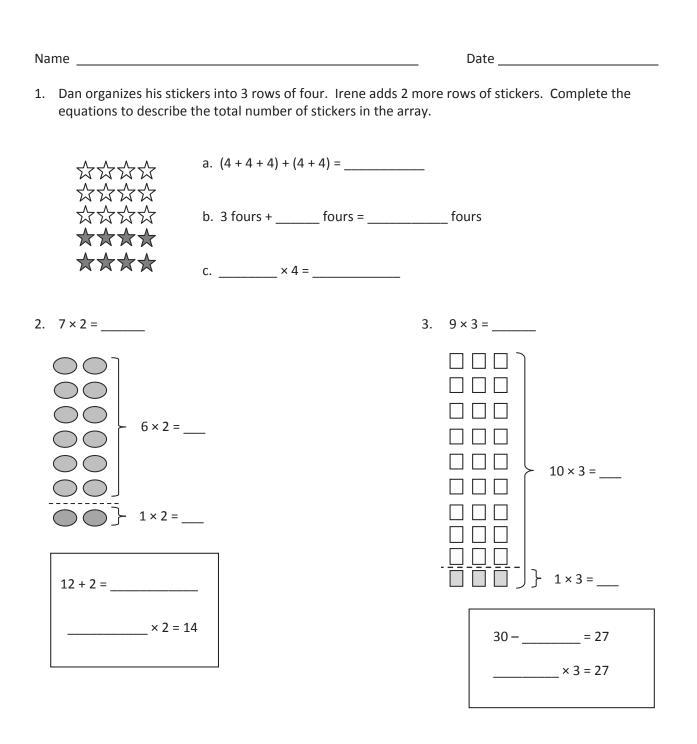
b. How much money does Ivania make if she recycles 7 cans?

_____×____=_____cents



Lesson 8:

8: Demonstrate the commutativity of multiplication, and practice related facts by skip-counting objects in array models.





A STORY OF UNITS

Lesson 9:

Find related multiplication facts by adding and subtracting equal groups in array models.

- 4. Franklin collects stickers. He organizes his stickers in 5 rows of four.
 - a. Draw an array to represent Franklin's stickers. Use an x to show each sticker.

b. Solve the equation to find Franklin's total number of stickers. 5 × 4 = _____

- 5. Franklin adds 2 more rows. Use circles to show his new stickers on the array in Problem 4(a).
 - a. Write and solve an equation to represent the circles you added to the array.

_____×4 = _____

b. Complete the equation to show how you add the totals of 2 multiplication facts to find Franklin's total number of stickers.

_____+ ____ = 28

c. Complete the unknown to show Franklin's total number of stickers.

_____×4 = 28



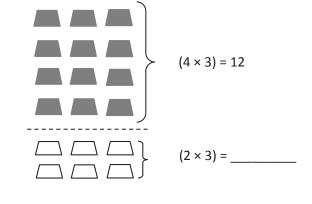
Lesson 9: Find related multiplication facts by adding and subtracting equal groups in array models.

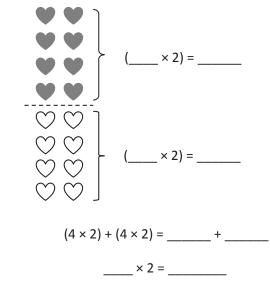
strategy to multiply.

Model the distributive property with arrays to decompose units as a

Name _____

1. 6 × 3 = _____





Lesson 10:

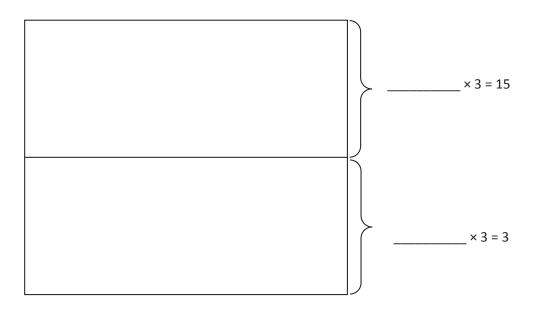




A STORY OF UNITS

Date _____

- 3. Adriana organizes her books on shelves. She puts 3 books in each row.
 - a. Fill in the equations on the right. Use them to draw arrays that show the books on Adriana's top and bottom shelves.



b. Adriana calculates the total number of books as shown below. Use the array you drew to help explain Adriana's calculation.



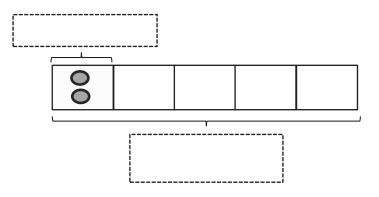
......÷2 = _____

Name

Date _____

- 1. Fred has 10 pears. He puts 2 pears in each basket. How many baskets does he have?
 - a. Draw an array where each column represents the number of pears in each basket.

b. Redraw the pears in each basket as a unit in the tape diagram. Label the diagram with known and unknown information from the problem.



2. Ms. Meyer organizes 15 clipboards equally into 3 boxes. How many clipboards are in each box? Model the problem with both an array and a labeled tape diagram. Show each column as the number of clipboards in each box.

There are _____ clipboards in each box.



Lesson 11: Model division as the unknown factor in multiplication using arrays and tape diagrams.

3. Sixteen action figures are arranged equally on 2 shelves. How many action figures are on each shelf? Model the problem with both an array and a labeled tape diagram. Show each column as the number of action figures on each shelf.

4. Jasmine puts 18 hats away. She puts an equal number of hats on 3 shelves. How many hats are on each shelf? Model the problem with both an array and a labeled tape diagram. Show each column as the number of hats on each shelf.

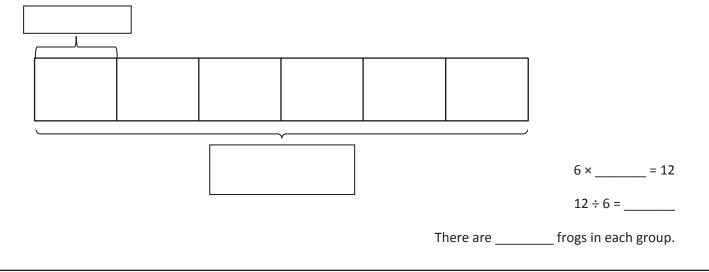
5. Corey checks out 2 books a week from the library. How many weeks will it take him to check out a total of 14 books?



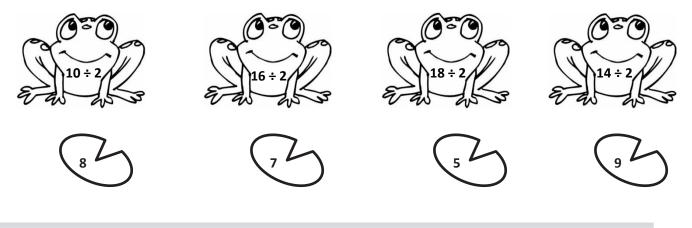
1. Ten people wait in line for the roller coaster. Two people sit in each car. Circle to find the total number of cars needed.

Name _____

- 10 ÷ 2 = There are _____ cars needed.
- 2. Mr. Ramirez divides 12 frogs equally into 6 groups for students to study. Draw frogs to find the number in each group. Label known and unknown information on the tape diagram to help you solve.



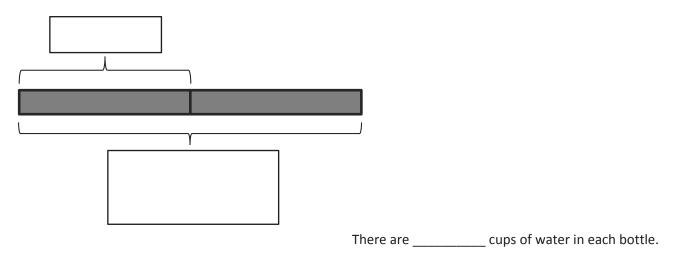
3. Match.





Lesson 12: Interpret the quotient as the number of groups or the number of objects in each group using units of 2.

4. Betsy pours 16 cups of water to equally fill 2 bottles. How many cups of water are in each bottle? Label the tape diagram to represent the problem, including the unknown.



5. An earthworm tunnels 2 centimeters into the ground each day. The earthworm tunnels at about the same pace every day. How many days will it take the earthworm to tunnel 14 centimeters?

6. Sebastian and Teshawn go to the movies. The tickets cost \$16 in total. The boys share the cost equally. How much does Teshawn pay?

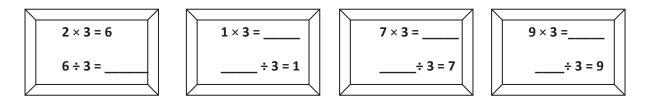


12: Interpret the quotient as the number of groups or the number of objects in each group using units of 2.

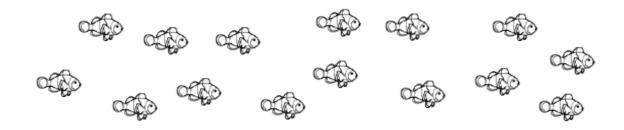
Name _____

Date

1. Fill in the blanks to make true number sentences.



- 2. Ms. Gillette's pet fish are shown below. She keeps 3 fish in each tank.
 - a. Circle to show how many fish tanks she has. Then, skip-count to find the total number of fish.



b. Draw and label a tape diagram to represent the problem.

_____÷3 = _____

Ms. Gillette has _____ fish tanks.



Lesson 13:

13: Interpret the quotient as the number of groups or the number of objects in each group using units of 3.

3. Juan buys 18 meters of wire. He cuts the wire into pieces that are each 3 meters long. How many pieces of wire does he cut?

4. A teacher has 24 pencils. They are divided equally among 3 students. How many pencils does each student get?

5. There are 27 third-graders working in groups of 3. How many groups of third-graders are there?

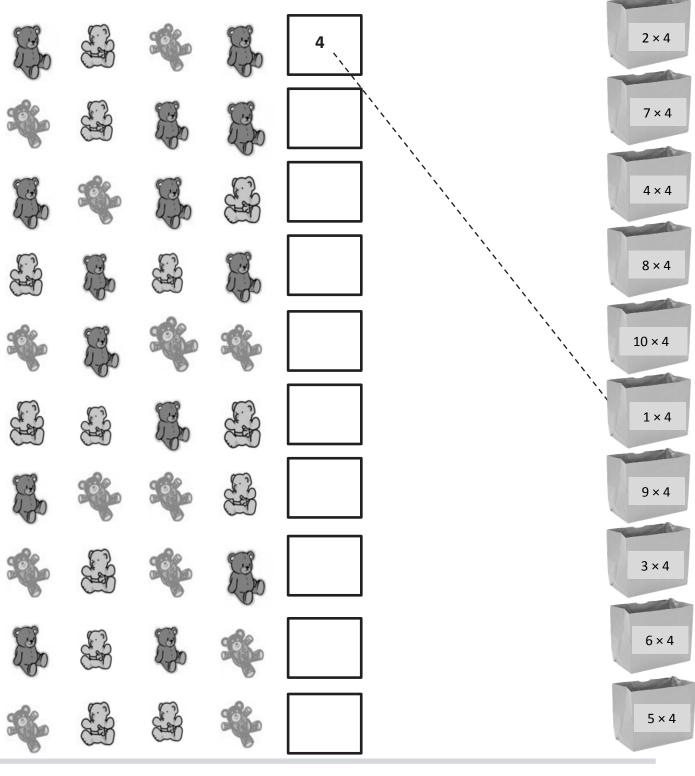


13: Interpret the quotient as the number of groups or the number of objects in each group using units of 3.

Name _____

Date _____

1. Skip-count by fours. Match each answer to the appropriate expression.





Lesson 14: Skip-count objects in models to build fluency with multiplication facts using units of 4.

59

2. Lisa places 5 rows of 4 juice boxes in the refrigerator. Draw an array and skip-count to find the total number of juice boxes.

There are ______ juice boxes in total.

3. Six folders are placed on each table. How many folders are there on 4 tables? Draw and label a tape diagram to solve.

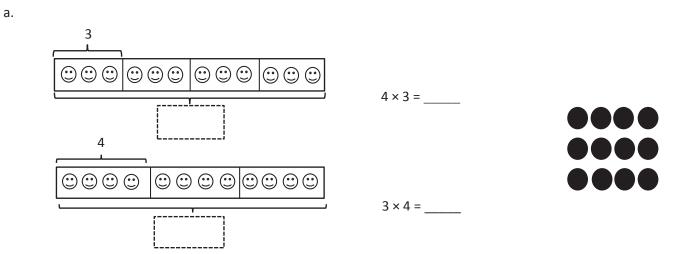
4. Find the total number of corners on 8 squares.

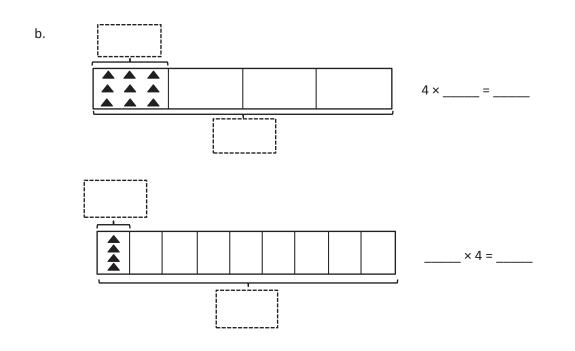


Name _____

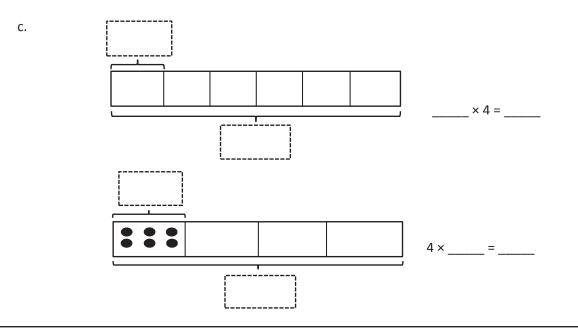
Date _____

1. Label the tape diagrams and complete the equations. Then, draw an array to represent the problems.









2. Seven clowns hold 4 balloons each at the fair. Draw and label a tape diagram to show the total number of balloons the clowns hold.

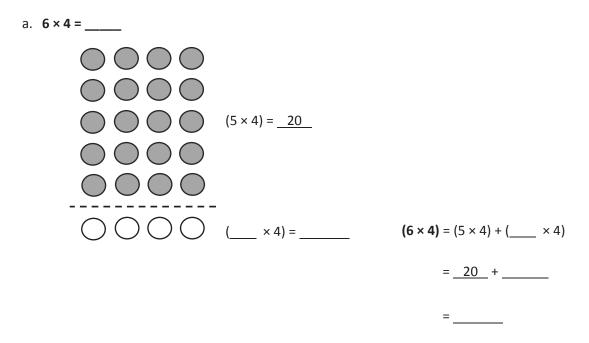
3. George swims 7 laps in the pool each day. How many laps does George swim after 4 days?



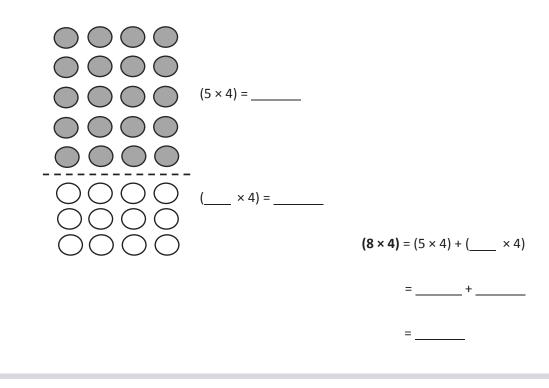
Name _____

Date _____

1. Label the array. Then, fill in the blanks below to make true number sentences.



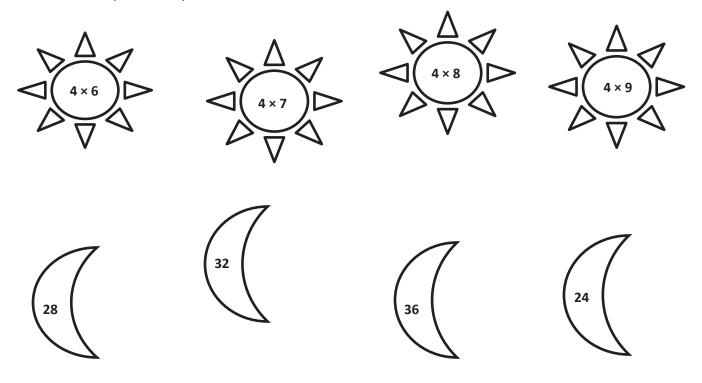
b. 8 × 4 = ____



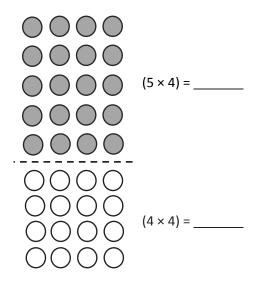


Lesson 16: Use the distributive property as a strategy to find related multiplication facts.

2. Match the multiplication expressions with their answers.



3. The array below shows one strategy for solving 9 × 4. Explain the strategy using your own words.





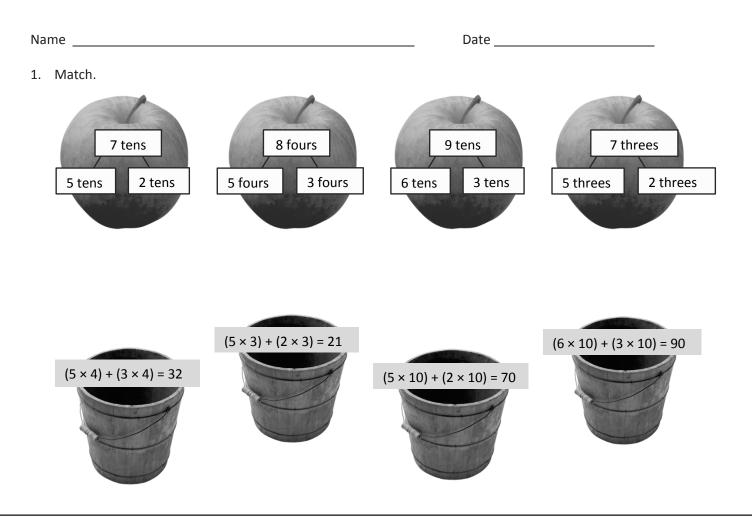
Name		D	ate		_
 Use the array to complete 1 × 4 =) D	Ç	Ê	90 Det
2 × 4 =	÷4 = 2	Ser.	¢	Ç.) L
×4 = 12	12 ÷ 4 =	Ŵ	۵. شک	P	<u>S</u>
×4=16	16 ÷ 4 =	ÇÛÛ) P	ge Gett	Ŵ
×= 20	20÷=	Ì	ÇÛÛ	Ŵ	P.
× = 24	24 ÷ =) D	Ç.	¢	Ç.
×4 =	÷ 4 =	<u>D</u>	¢	ţ	Þ
×4 =	÷ 4 =	È	Ç	È	Ð.
×=	÷=	- ÔÙÌ	Þ	<u></u>	¢
×=	÷=	- Þ	Ş	Ŵ	<u>D</u>

2. The teacher puts 32 students into groups of 4. How many groups does she make? Draw and label a tape diagram to solve.

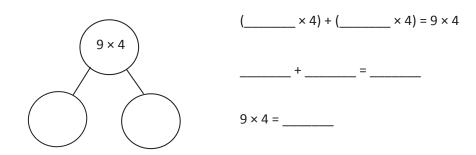
3. The store clerk arranges 24 toothbrushes into 4 equal rows. How many toothbrushes are in each row?

4. An art teacher has 40 paintbrushes. She divides them equally among her 4 students. She finds 8 more brushes and divides these equally among the students, as well. How many brushes does each student receive?





2. 9 × 4 = _____





Lesson 18: Apply the distributive property to decompose units.

3. Lydia makes 10 pancakes. She tops each pancake with 4 blueberries. How many blueberries does Lydia use in all? Use the break apart and distribute strategy, and draw a number bond to solve.

Lydia uses _____ blueberries in all.

4. Steven solves 7 × 3 using the break apart and distribute strategy. Show an example of what Steven's work might look like below.

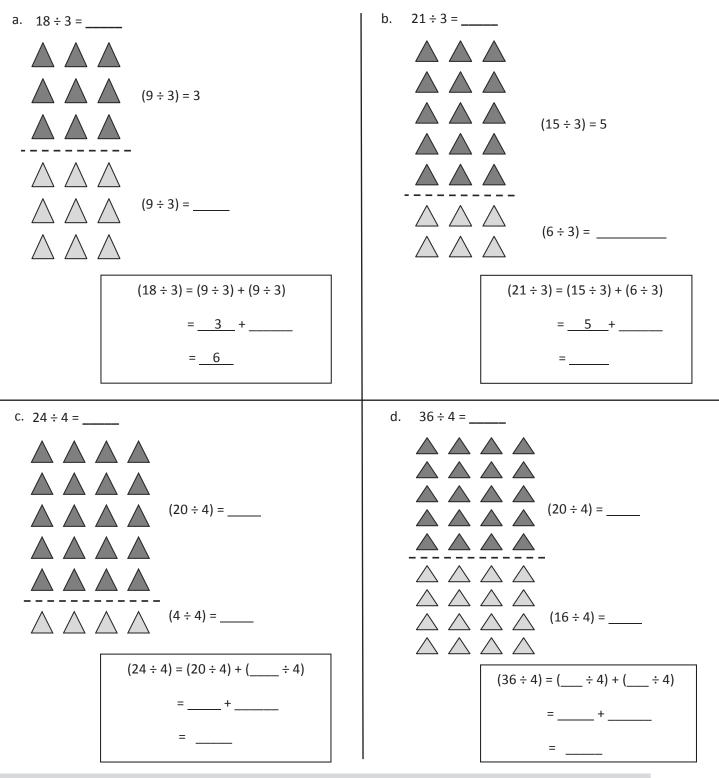
5. There are 7 days in 1 week. How many days are there in 10 weeks?



Name _____

Date _____

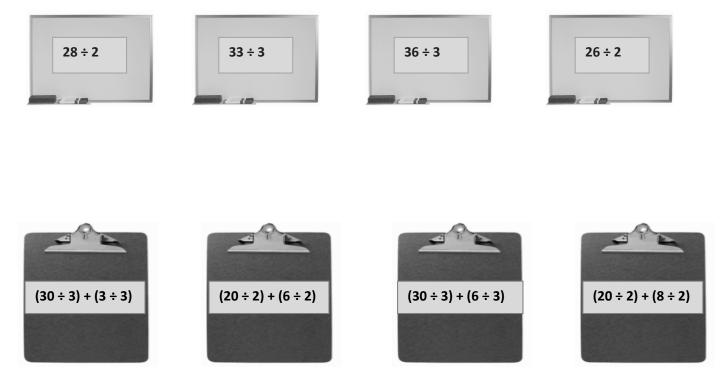
1. Label the array. Then, fill in the blanks to make true number sentences.



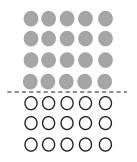


Lesson 19: Apply the distributive property to decompose units.

2. Match equal expressions.



3. Alex draws the array below to find the answer to 35 ÷ 5. Explain Alex's strategy.

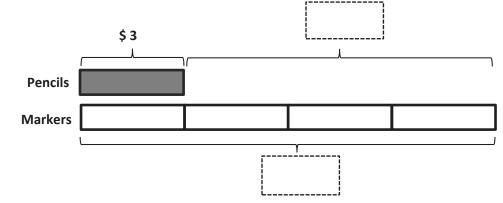




Name _____

Date _____

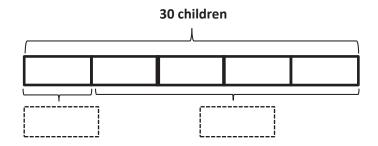
1. Jerry buys a pack of pencils that costs \$3. David buys 4 sets of markers. Each set of markers also costs \$3.



a. What is the total cost of the markers?

b. How much more does David spend on 4 sets of markers than Jerry spends on a pack of pencils?

- 2. Thirty students are eating lunch at 5 tables. Each table has the same number of students.
 - a. How many students are sitting at each table?



b. How many students are sitting at 4 tables?



Lesson 20:

20: Solve two-step word problems involving multiplication and division, and assess the reasonableness of answers.

3. The teacher has 12 green stickers and 15 purple stickers. Three students are given an equal number of each color sticker. How many green and purple stickers does each student get?

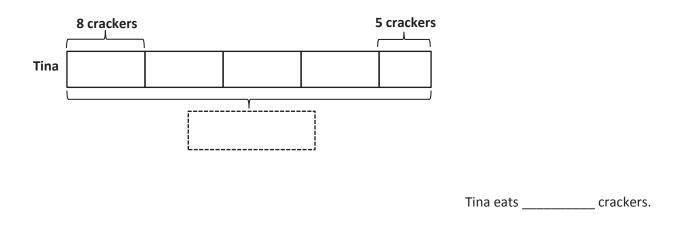
4. Three friends go apple picking. They pick 13 apples on Saturday and 14 apples on Sunday. They share the apples equally. How many apples does each person get?

5. The store has 28 notebooks in packs of 4. Three packs of notebooks are sold. How many packs of notebooks are left?

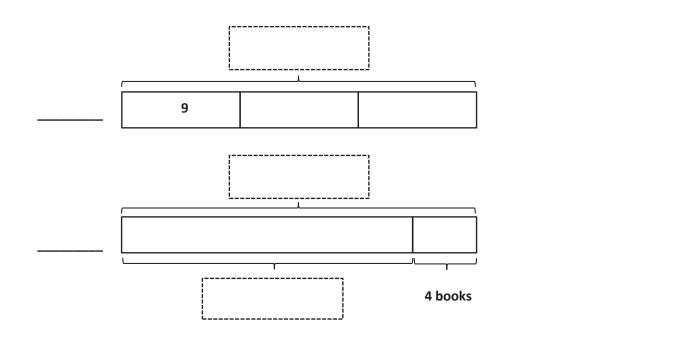


20: Solve two-step word problems involving multiplication and division, and assess the reasonableness of answers.

	A STORY OF UNITS	Lesson 21 Homework	3•1	
Name		Date		
1.	1. Tina eats 8 crackers for a snack each day at school. On Friday, she drops 3 and only eats 5. Write and solve an equation to show the total number of crackers Tina eats during the week.			



2. Ballio has a reading goal. He checks 3 boxes of 9 books out from the library. After finishing them, he realizes that he beat his goal by 4 books! Label the tape diagrams to find Ballio's reading goal.



Ballio's goal is to read _____ books.



Lesson 21: Solve two-step word problems involving all four operations, and assess the reasonableness of answers.

3. Mr. Nguyen plants 24 trees around the neighborhood pond. He plants equal numbers of maple, pine, spruce, and birch trees. He waters the spruce and birch trees before it gets dark. How many trees does Mr. Nguyen still need to water? Draw and label a tape diagram.

4. Anna buys 24 seeds and plants 3 in each pot. She has 5 pots. How many more pots does Anna need to plant all of her seeds?











Video tutorials: http://embarc.online



This work is licensed under a Creative Commons Attribution-NonCommercial-ShareAlike 3.0 Unported License.